

ABOUT ARMENDUS

Armendus with its years of expertise and professional team designed a variety of Support Arms Systems and Control Panels distinguished by their modern structure, durability, safe and easy usage. All of these are placing Armendus ahead of its competitors in the market.

Armendus Team monitors the production thoroughly from the raw material stage to the final stage. In collaboration with certified laboratories, we implement certain tests and analyzes before putting any product into service. These tests and analysis ensure that our products are in conformity with international standards. All of these steps are applied in order to provide 100% reliable and trusted products to Armendus customers.


Armendus proudly guarantee the quality and the attention given for its whole range of products with Brand Registration Certificate, Utility Model Certificate, Design Registration Certificate, CE and IP Certificates.




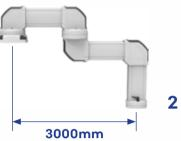


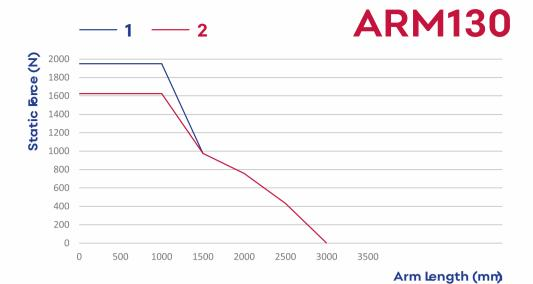


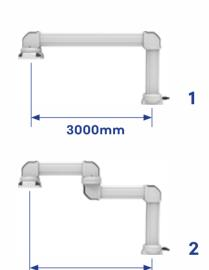




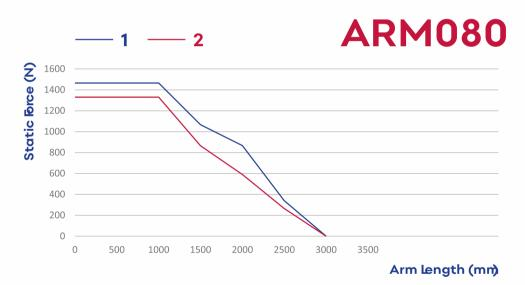




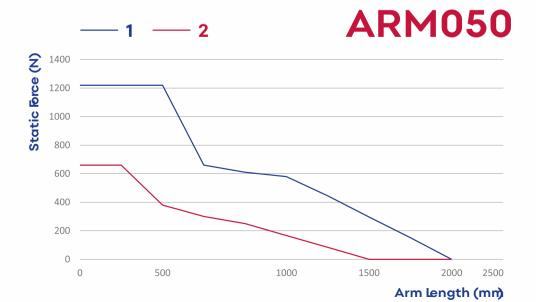




3000mm











Support Arm Profile **ARM050 PROFILE** Rotatable Panel 90°Angle Coupling ARM050.400 90° Angle Piece ARM050.420 Rotatable Intermediate Hinge ARM050.500 Rotatable Top Mounted 90° Angle Joint ARM050.600 Rotatable Top Mounted Vertical Outlet ARM050.610 Rotatable Wall-Mounted Hinge Horizontal Outlet ARM050.700 Rotatable Wall-Mounted Hinge Vertical Outlet ARM050.710 Wall-Socket Mounting Bracket ARM050.800 Warning Lamp Cover (M22) **10** ARM050.810 Warning Lamp Cover (M18) ARM050.811 Rotatable Panel Adaptor Vertical ARM050.830 10° Angle Piece **13** ARM080.831 080 Adaptor **14** ARM080.832 Panel Tilting Adaptor **15** ARM080.834 16 ARM080.835 Vesa Panel Tilting Adaptor **PRO090 PANEL** PRO090 Enclosure Panel

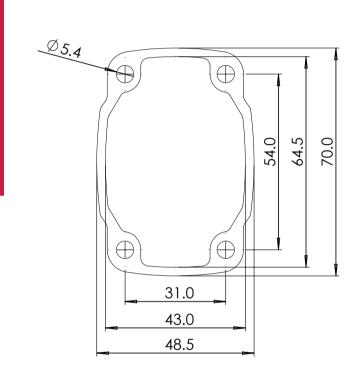
SUPPORT

ARMSYSTEMS ARM050

ARM**050** ARM**050**

ARM**050.400**

Rotatable Panel 90°Angle Coupling

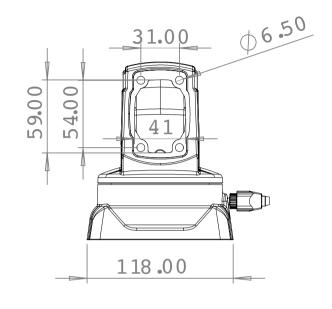




The series of ARM050 Operator Arm Systems are suitable for short length arm applications produced for panels carrying light loads. This operator support arm series offers many functional solutions with its wide range components. An operator arm of 1 m length can carry loads weighing up to 50 kg. Code RAL 7035 is a light gray paint used for this product with sealing feature.

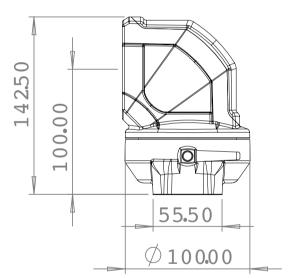
Model No	Description	Length (mm)	Weight (mm)	Ral Code	Package Dimension
ARM050.025	050 Support Profile - 250mm	250	500	7035	50 × 75 × 260
ARM050.050	050 Support Profile - 500mm	500	1000	7035	50 x 75 x 510
ARM050.075	050 Support Profile - 750mm	750	1500	7035	50 x 75 x 760
ARM050.100	050 Support Profile - 1000mm	1000	2000	7035	50 × 75 × 1010
ARM050.125	050 Support Profile - 1250mm	1250	2500	7035	50 × 75 × 1260
ARM050.150	050 Support Profile - 1500mm	1500	3000	7035	50 × 75 × 1510
ARM050.175	050 Support Profile - 1750mm	1750	3500	7035	50 × 75 × 1760
ARM050.200	050 Support Profile - 2000mm	2000	4000	7035	50 × 75 × 2010



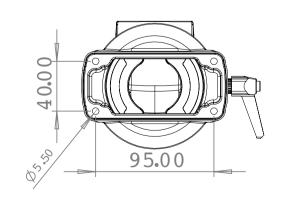


Support Arm Systems

ARM050.400 Rotatable Panel 90° Angle Coupling is suitable for an operator panel that requires positioning directly after a 90° angel corner turn. The rotation angle is 315° in total. The ability to rotate around itself provides flexibility for the operator using the panel in bringing it to a desired position. ARM050.400 is an ideal product that will be used for the panel types with more depth.

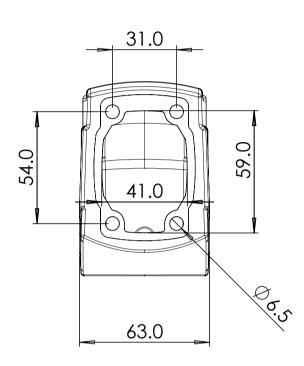


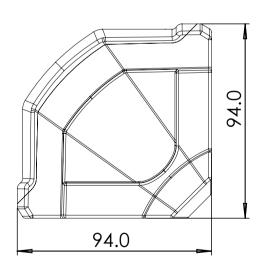
1000 gr
RAL 7035 / Cover RAL 7016
1
140x155x110 mm
Aluminum
Rotatable 315°




ARM**050.500**

Rotatable Intermediate Hinge







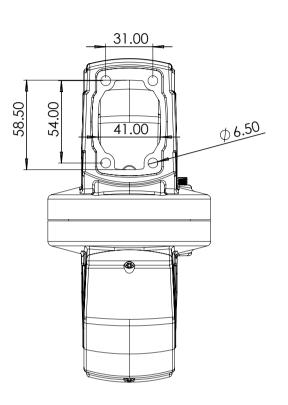
ARM050.420 90° Angle Piece is a fixed corner module that connects the operator arms in horizontal and vertical axis. Based on the structural features and usage conditions, this product can be used for light loads panels positioned in short distance and without any compatibility issues.

Weight	365 gr
Color Ral No	RAL 7035 / Cover RAL 7016
Package	1
Package Dimension	110x65x95 mm
Material	Aluminum
Movement	Fixed

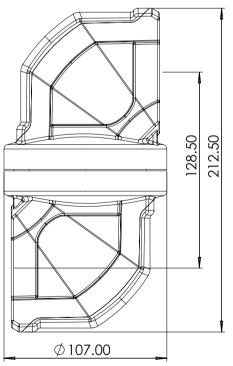


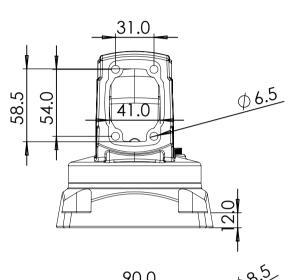
ARM050.500 Rotatable Intermediate Hinge module is used to ensure two operator arms on the horizontal axis are mounted on the assembly point and move at a semi-independent angel (315°) from each other. This product is an indispensable product for light loads and short lenght configurations in terms of structure and usage.

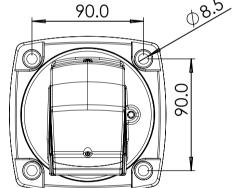
Weight	1725 gr
Color Ral No	RAL 7035 (Cover RAL 7016)
Package	1
Package Dimension	220x120x115 mm
Material	Aluminum
Movement	Rotatable 315°

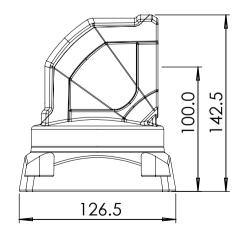


Support Arm Systems









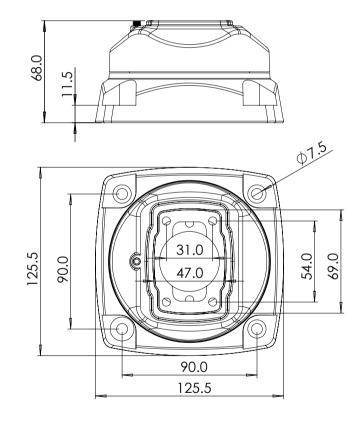


ARM050.600 Rotatable Top Mounted 90° Angle Joint is produced to provide a connection for a high position point. It allows a smooth rotation for the panel horizontally and provides a 315° movement mobility to the right or left. This product is manufactured for light weight configurations.

Weight	1700 gr
Color Ral No	RAL 7035 / Cover RAL 7016
Package	1
Package Dimension	140x145x130 mm
Material	Aluminum
Movement	Rotatable 315°



ARM050.610 Rotatable Top Mounted Vertical Outlet provides a 315° rotation movement to the right and left. It is designated for light loads configurations and can also serve as a "Fixed Kiosk".



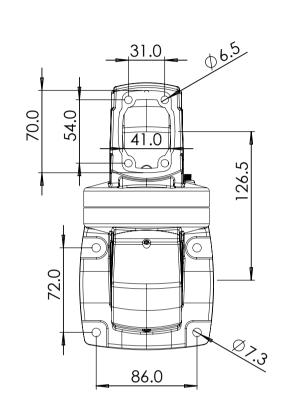
Weight	1565 gr
Color Ral No	RAL 7035 / Cover RAL 7016
Package	1
Package Dimension	145x85x130 mm
Material	Aluminum
Movement	Rotatable 315°

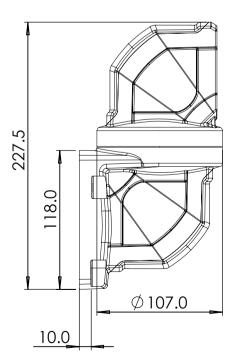
Rotatable Wall-Mounted Hinge Horizontal Outlet

ARM**050.700**

ARM**050.710**

Rotatable Wall-Mounted Hinge Vertical Outlet







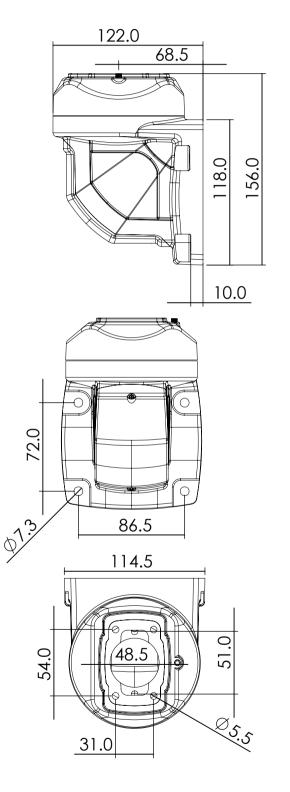
ARM050.700 Rotatable Wall-Mounted Hinge Horizontal Outlet is designed to create a connection point to any preferred point where it is unavailable on the ground. It allows the operator arm to move at a 315° left and right horizontally for light loads configurations.

Weight	1920 gr
Color Ral No	RAL 7035 / Cover RAL 7016
Package	1
Package Dimension	245x140x130 mm
Material	Aluminum
Movement	Rotatable 315°

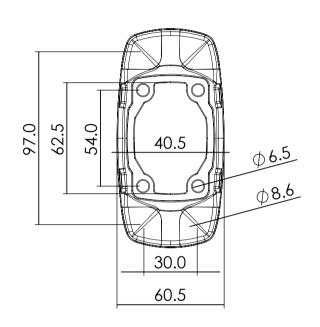


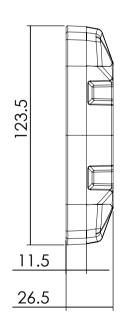
ARM050.710 Rotatable Wall-Mounted Hinge Vertical Outlet is designed to create a connection point to any preferred point vertically. It allows the operator arm to move at a 315° left and right vertically for light loads configurations.

Weight	1770 gr
	· ·
Color Ral No	RAL 7035 / Cover RAL 7016
Package	1
Package Dimension	180x130x125 mm
Material	Aluminum
Movement	Rotatable 315°



Support Arm Systems







ARM050.800 Wall-Socket Mounting Bracket is a fixed connection that can be easily connected to vertical and horizontal surfaces. It is produced for light loads configurations.

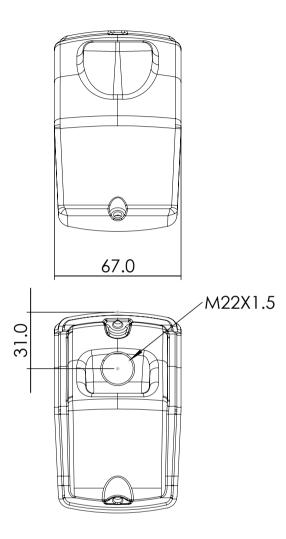
Weight	1000 gr
Color Ral No	RAL 7035 / Cover RAL 7016
Package	1
Package Dimension	140x30x65 mm
Material	Aluminum
Movement	Fixed

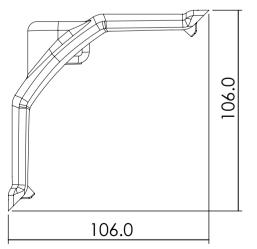


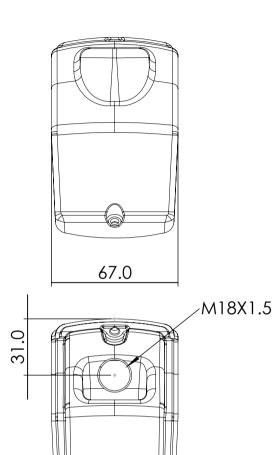
ARM050.810 Warning Lamp Cover (M22) is placed on the corner module ensuring an area for the warning lamp to be placed. The warning lamp connection diameter is M22×1.5

* Warning lamp hole can be drilled with the desired size.

130 gr
RAL 7016
1
150x160x140 mm
Aluminum
Fixed

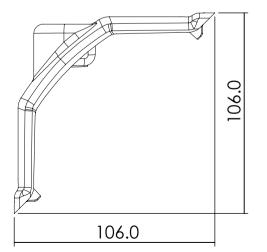






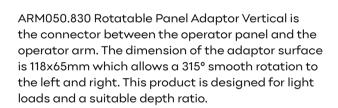


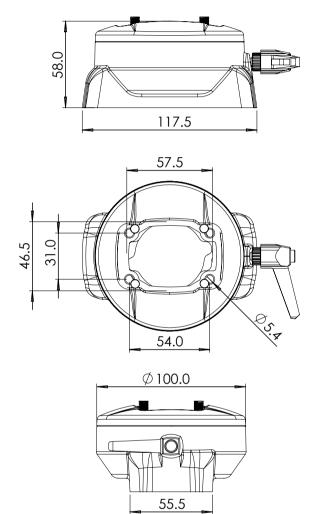
ARM050.811 Warning Lamp Cover (M18) is placed on the corner module ensuring an area for the warning lamp to be placed. The warning lamp connection diameter is M18×1.5 * Warning lamp hole can be drilled with the desired size



Weight	130 gr
Color Ral No	RAL 7016
Package	1
Package Dimension	150x160x140 mm
Material	Aluminum
Movement	Fixed







Weight	720 gr
Color Ral No	RAL 7035
Package	1
Package Dimension	135x70x110 mm
Material	Aluminum
Movement	Rotatable 315°

